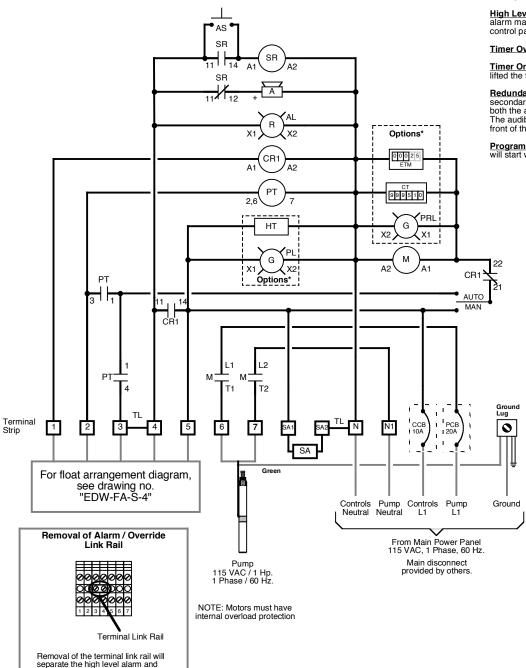
Panel Wiring Diagram Model S1 PT RO SA

timer override functions.



Simplex Operation

High Level Alarm: This float activates the alarm light and audible alarm when lifted. The audible alarm may be silenced by pressing the illuminated PUSH TO SILENCE button on the front of the control panel. The alarm light will remain on until the float is lowered.

Timer Override On & Off: This float turns on the pump when lifted and off when lowered.

Timer On & Off: This float turns off the programmable timer when lowered. When this float is lifted the timer will be restarted. Note: The timer will start with its off cycle.

Redundant Off & Low Level Alarm: This float turns off the pump when lowered. This float is a secondary off float which will operate if the Timer On & Off float fails. Pumping will be disabled in both the automatic and manual modes. This float also activates the alarm light and audible alarm. The audible alarm may be silenced by pressing the illuminated PUSH TO SILENCE button on the front of the control panel. The alarm light will remain on until the float is lifted.

Programmable Timer: The timer turns the pump on and off in a pre-set cycle. Note: The timer will start with its off cycle.

Key

= Factory Wire = Field Wire

= Alternate Field Wire

= Audio Alarm, 115 VAC

= Alarm Light

= Audio Silence Switch CCB = Controls Circuit Breaker

CR1 = Redundant Off Relay = Motor Contactor

PCB = Pump Circuit Breaker

PT = Programmable Timer

= Surge Arrestor

SR = Silence Control Relay


ŤL = Terminal Link

*Options

CT = Cycle Counter ETM = Elapsed Time Meter

HT = Heater

= Power Light PRL = Pump Run Light



Remote Alarm Connections

(P)

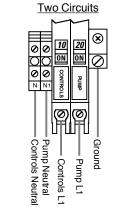
during alarm conditions.

Note: 115VAC signal is present

Light Alarn

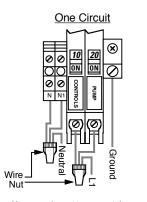
Orenco Model

AHW or equiv.



Factory default.

Wire as shown.



Use one wire nut to connect the pump and controls circuit breakers together with the incoming L1 power line. Use another wire nut to connect the pump and controls neutral blocks together with the incoming neutral line.

Orenco Systems®

814 AIRWAY AVENUE

SUTHERLIN, OREGON

97479

TOLL FREE:

(800) 348-9843

TELEPHONE:

(541) 459-4449

FACSIMILE:

(541)459-2884

WEB SITE:

www.orenco.com